sdVMwareESXi Quick Guide

sdVMwareESXi is a shutdown wizard to shut down VMware ESXi. Before shutting down VMWare ESXi with sdVMwareESXi, you have to upload sdVMwareESXi.tar to WMware ESXi and extract it. Please be sure to install this program first before operating it.

NOTICE:

- sdVMwareESXi will only shut down VMware ESXi, not shut down other operation systems installed in VMware ESXi.
- sdVMwareESXi is passed all tests in VMware ESXi 5.1 or higher version.

How to upload sdVMwareESXi.tar to VMware ESXi?

🔂 Login - VinSCP	
🚅 New Site	Session File protocol: SFTP Host name: 192.168.107.128 User name: Password: root ******** Save Advanced
	Login Close Help

Step 1. Connect to the VMware ESXi with WinSCP.

A VIIware ESXi - root@192.168.107.128 - WinSCP								
Local Mark Files Commands Session Options Remote Help								
	and E i 👩							
	🛮 🕀 😂 😓 Synchronize 🔳 🖗 😰 🛞 Queue + 🕴 Transfer Settings Default 🔹 🛛 🔗 -							
📮 root@192.168.107.128 💣 New Session								
🖙 日本地磁盘 🔹 🔸 🚰 🔽 🔄 🛧 🔸 🔶 🔁 🔁 😪	🔁 / <root> 🔹 🚰 🔽 🖛 = 🔿 🗧 🖆 🏠 🤁 👫 F</root>	Find Files 🗧						
📑 Upload 📑 🌈 Edit 🗙 🛃 🕞 Properties 🚔 🕞 🛛 🛨 🖃 💟	🛛 🔐 Download 🔐 📝 Edit 🗶 ፊ 🕞 Properties 📑 🔂 🗍 🛨							
F:\VIIware ESXi								
Name A Size Type Changed	Name 🔺 Size	Changed Rights						
E. Parent directory 2015-11-24	B	2015-11-24 星期二 下 rwxr-xr-x						
sdVMwareESXi Quick Guide.docx 444 KB Microsoft Word 2015-11-24	al thootbank	2015-11-24 星期二 下 rwxrwxrwx						
adVMawareESXi.tar 39 KB WinRAR 压缩文件 2015-11-24	bin	2015-11-24 星期二 下 rwxr-xr-x						
	no bootbank	2015-11-24 星期二 下 rwxrwxrwx						
	🗀 dev	2015-11-24 星期二 下 rwxr-xr-x						
	etc	2015-11-24 星期二 下 rwxr-xr-x						
	C lib	2015-11-24 星期二 下 rwxr-xr-x						
	<u>iib64</u>	2015-11-24 星期二 下 rwxr-xr-x						
	Docker	2015-11-24 星期二 下 rwxrwxrwx						
	Dmbr	2015-11-24 星期二 下 rwxr-xr-x						
	🗀 opt	2015-11-24 星期二 下 rwxr-xr-x						
	i proc	2015-11-24 星期二 下 rwxr-xr-x						
	productLocker	2015-11-24 星期二 下 rwxrwxrwx						
	🔊 sbin	2015-8-31 星期一 下 rwxrwxrwx						
	scratch .	2015-11-24 星期二 下 rwxrwxrwx						
	store	2015-11-24 星期二 下 rwxrwxrwx						
	🗀 tardisks	2015-11-24 星期二 下 rwxr-xr-x						
	🚞 tardi sks. noauto	2015-11-24 星期二 下 rwxr-xr-x						
	🗀 tmp	2015-11-24 星期二 下 rwxrwxrwt						
	Dusr	2015-11-24 星期二 下 rwxr-xr-x						
	🗋 var	2015-11-24 星期二 下 rwxr-xr-x						
	mfs .	2015-11-24 星期二 下 rwxr-xr-x						
	minages	2015-11-24 星期二 下 rwxr-xr-x 2015-8-31 星期一 下 rrr						
		2015-8-31 星期→ 下 r-r-r 2015-11-24 星期二 下 r-x						
		2015-11-24 星朝二 下 r-x 2015-8-31 星期一 下 rwxrwxrwx						
	Manufact and I VD	2015-0-31 2 AH - F FWXFWXFWX						
444 KB of 482 KB in 1 of 2 1 hidden	0 B of 338 KB in 0 of 25	2 hidden						
		🔒 SFTP-3 🖳 0:03:21						

Step 2. Open the folder "/vmfs/volumes/datastore1" on the right window as below:

\$ 5653b520-8bd62a87-2120-000c2965babc - root€192, 168, 107, 128 - VinSCP						
Local Mark Elles Commands Session Options Remote Help						
🖙 😤 📚 Synchronize 🔳 🐙 😰 🛞 Queue 🕶 Transfer Settings Default 🔹 🔗 +						
📮 root8192.188.107.128 🙀 Her Session						
○F:本地磁盘 · · 🖉 🔽 ◆ · ◆ · 筐 🖸 介 浸 💫 ○56530-8666. • 🖉 💟 ◆ · ◆ · 筐 之 介 浸 🖳 End Files 🗞						
I 🕼 Upload 🕼 📝 Edit 🗙 🛃 🖓 Properties 🖆 🕞 I 🕂 🖃 🕅						
F-Wilware ESXi /vm5s/volumes/56535520-68482487-2120-000x26655abc						
Name 🔺 Size Type Changed Name 🔺 Size Changed	Rights					
Parant directory 2015-11-24 ■ cdWWwareESXi Quick Guide.docx 445 KB Microsoft Word 2015-11-24 ■ cdWWwareESXi.tor 39 KB WinBAR 压缩文件 2015-11-24						
445 XB in 1 of 2 1 hidden 0 B of 0 B in 0 of 0 7	> hi dden					
ves Ab of ves Ab in 1 of 2 in indeen of bort of in 0 of 0	0:03:57					

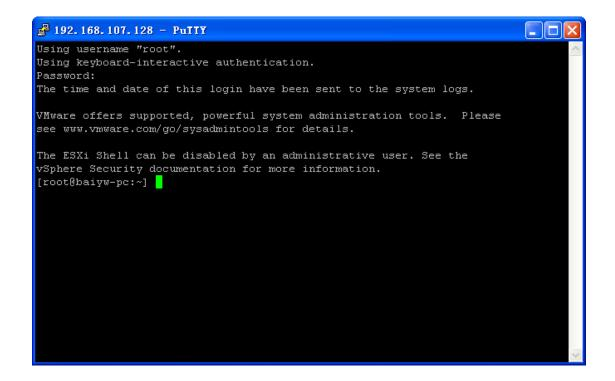
Step 3. Drag the sdVMwareESXi.tar from the left window to the right window and the upload is complete.

5653b520-8bd62a87-2120-000c2965babc - root€192.168.107.128 - WinSCP							
Local Mark Eiles Commands Session	n <u>O</u> ptions <u>R</u> emote <u>H</u> elp						
🛛 🖶 📚 📚 Synchronize 🛛 📰 🦑 💽	🛐 🧔 📝 🎲 Queue 🔹 Trans	fer Settings Def	ault 🔹 🛃 🗸				
📮 root8192.168.107.128 😭 Res Session							
○F:本地磁盘 · 曾 マ ◆ · → · 定 、 介 2 ℃。							
🛛 🕼 Upload 👔 📝 Edit 🗙 🛃 🕞	Properties 🚰 🛐 🛛 🛨 🖃 💟		🛛 🔐 Download 🔐 📝 Edit 🗙 🚮 🕞 Properties 🗧				
F:\VMware ESXi			/vmfs/volumes/5653b520-8bd62a87-2120-000c2965bab				
Name 🔺	Size Type	Changed	Name 🔺	Size Changed	Rights		
ka) ♥ zdVMwareESXi Quick Guide.docx ♥ sdVMwareESXi.tar	Parent directory 447 KB Microsoft Word 39 KB WinRAR 压缩文件	2015-11-24 2015-11-24 2015-11-24	🖀 sdVMwareESXi. tar	2015-11-24 星期二 下 39 KB 2015-11-24 星期二 下	. rwxr-xr-x		
<		>	<		>		
0 B of 485 KB in 0 of 2	1	hidden	0 B of 39,424 B in 0 of 1	7	hi dden		
				G SFTP-3	0:04:10		

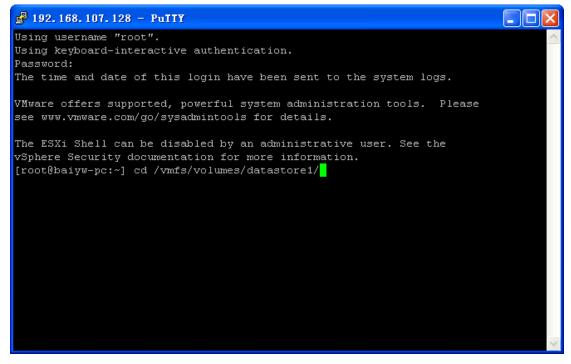
How to extract sdVMwareESXi.tar?

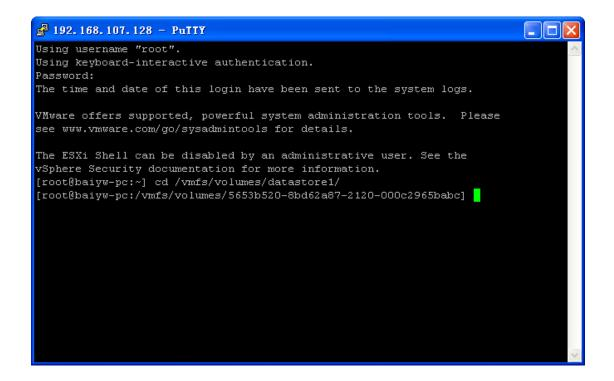
Step 1. Open PuTTY on WinSCP.

🎦 VIIvare ESXi - root@192.168.107.128 - WinSCP	
Local Mark Files Commands Session Options Remote Help	
🕀 🔁 🧔 Synchronize 🗾 🐙 👔 🏟 🔛 🖓 Queue 🗸 Transfer Settings Def	ault 🔹 💋 🗸
📮 root@192.168.107.128 🚅 New Session	
🖙 F: 本地磁盘 🔹 🔹 🚰 🔽 🚺 🗢 🔹 🚽 🔹 🔝 🟠 🔀 🔂	🗁 5653b520-8bd6: 🔻 🚰 🕎 🛛 🖛 🗸
🛿 🙀 Upload 🙀 📝 Edit 🗙 🚮 🕞 Properties 📑 🔂 📲 🗭 💟	🛿 🔐 Download 🔛 📝 Edit 🗙 🚮 🗌

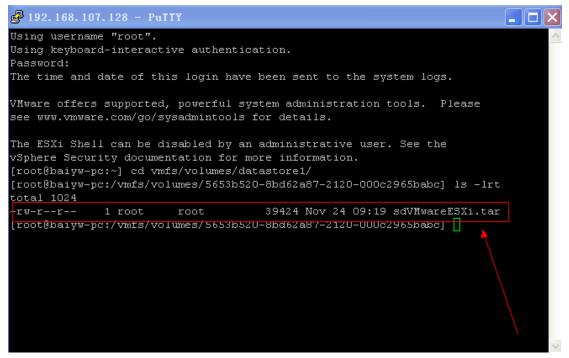


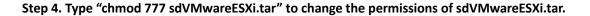
Step 2. Type "cd /vmfs/volumes/datastore1/" to enter into datastore1 folder.

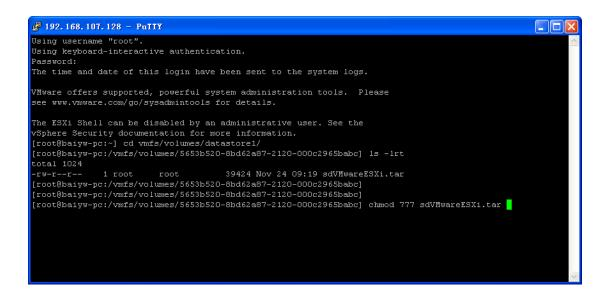




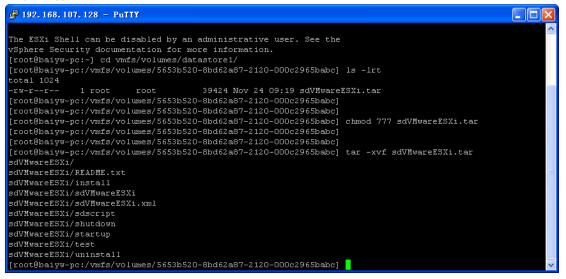
Step 3. Type "Is -Irt" and you will see the sdVMwareESXi.tar file name that you just uploaded.







Step 5. Type "tar –xvf sdVMwareESXi.tar" to extract it.



Step 6. Type "Is -Irt" to ensure you have extracted "tar –xvf sdVMwareESXi.tar". Then, you should see a folder named "sdVMwareESXi".

[root@baiyw-	pc:/vmfs/v	lumes/5653	b520-8bd62a87-2120-000c2965babc] b520-8bd62a87-2120-000c2965babc]
[root@baiyw- total 1032	-pc:/vmis/v	olumes/5653	b520-8bd62a87-2120-000c2965babc] ls -lrt
LUCAI IUSZ			
-rwxrwxrwx	1 root	root	39424 Nov 24 09:19 sdVAwareESXi.tar
drwxrwxrwx	1 root	root	1540 Nov 24 09:28 sdVMwareESXi
[root@baivw-	pc:/vmfs/v	lumes/56531	b520-8bd62a87-2120-000c2965babc

a 5653b520-8bd62a87-2120-000c2965babc - root@192.168.107.128 - VinSCP						
Local Mark Files Commands Session Options Remote	<u>H</u> elp					
🖶 🚝 🤤 Synchronize 🛛 🐙 💽 🛛 🏟 🗊 🖆	Queue 👻 Transfer Settings Def.	ault 🔽 📝 🗸				
🕎 root@192.168.107.128 💣 New Session						
- 学 文 - + こ 1 2 1 2 2 2 2 2 2 2 2 2 2 2 2 2 2 2 2						
🕼 Upload 🕼 🛛 Edit 🗙 🔏 🕞 Properties 📑		🛿 🚰 Download 🚔 📝 Edit 🗙 🛃 🕞 Properties 📑 🕞				
F:\VMware ESXi		/vmfs/volumes/5653b520-8bd62a87-2120-000c2965babc				
Name 🔺 Size	Type Changed	Name 🔺	Size Changed Rights			
🔟 sdVMwareESXi Quick Guide. docx 445 KB M	?arent directory 2015-11-24 Microsoft Word 2015-11-24 YinRAR 压缩文件 2015-11-24	© ☐ sdWWwareESXi ≥ sdWWwareESXi.tar	2015-11-24 星期二 下 rwxr-xr-3 2015-11-24 星期二 下 rwxrwxrwr 39 KB 2015-11-24 星期二 下 rwxrwxrwr			
0 B of 484 KB in 0 of 2	1 hidden	0 B of 39,424 B in 0 of 2	7 hidden			
			G SFTP-3 🥥 0:08:00			

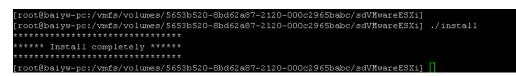
How to install sdVMwareESXi?

Step 1. Type "cd sdVMwareESXi" to enter into "sdVMwareESXi" folder.

Step 2. Type "Is -Irt" and it will list all current files under "sdVMwareESXi" folder. Now, it should show "install" file.

[root@baiyw-	pc:/vmfs/v	olumes/5653	b520-8bd62a87-2120-000c2965babc] cd sdVMwareESXi/				
[root@baiyw-	[root@baiyw-pc:/vmfs/volumes/5653b520-8bd62a87-2120-000c2965babc/sdVMwareESXi] ls -lrt						
total 3072							
-rwxrwxrwx	1 root	root	555 Nov 24 08:02 sdVEwareESXi.xml				
-rwxrwxrwx	1 root	root	11030 Nov 24 08:02 sdVAvareESXi				
-rwxrwxrwx	1 root	root	547 Nov 24 08:02 (install)				
-rwxrwxrwx	1 root	root	1024 Nov 24 08:02 READEL.txt				
-rwxrwxrwx	1 root	root	462 Nov 24 08:02 uninstall				
-rwxrwxrwx	1 root	root	8395 Nov 24 08:02 test				
-rwxrwxrwx	1 root	root	270 Nov 24 08:02 startup				
-rwxrwxrwx	1 root	root	8415 Nov 24 08:02 shutdown				
-rwxrwxrwx	1 root	root	27 Nov 24 08:02 sdscript				
[root@baiyw-	pc:/vmfs/v	olumes/5653	b520-8bd62a87-2120-000c2965babc/sdVMwareESXi]				

Step 3. Type "./install" to install sdVMwareESXi. At this time, sdVMwareESXi is set to automatically launch when VWware ESXi is launched.



How to uninstall?

Type "./uninstall" to uninstall the software. Uninstallation will remove all the files of sdVMwareESXi.

How to startup?

Type "./startup" to launch it.

[root@baiyw-pc:/vmfs/volumes/5653b520-8bd62a87-2120-000c2965babc/sdVMwareESXi] [root@baiyw-pc:/vmfs/volumes/5653b520-8bd62a87-2120-000c2965babc/sdVMwareESXi] [root@baiyw-pc:/vmfs/volumes/5653b520-8bd62a87-2120-000c2965babc/sdVMwareESXi] *********************************	./startup
*** sdVMwareESXi runs successfully! *** *********************************	
[root@baiyw-pc:/vmfs/volumes/5653b520-8bd62a87-2120-000c2965babc/sdVMwareESXi] [root@baiyw-pc:/vmfs/volumes/5653b520-8bd62a87-2120-000c2965babc/sdVMwareESXi] [

How to shut down?

Type "./shutdown" to shut down it.

